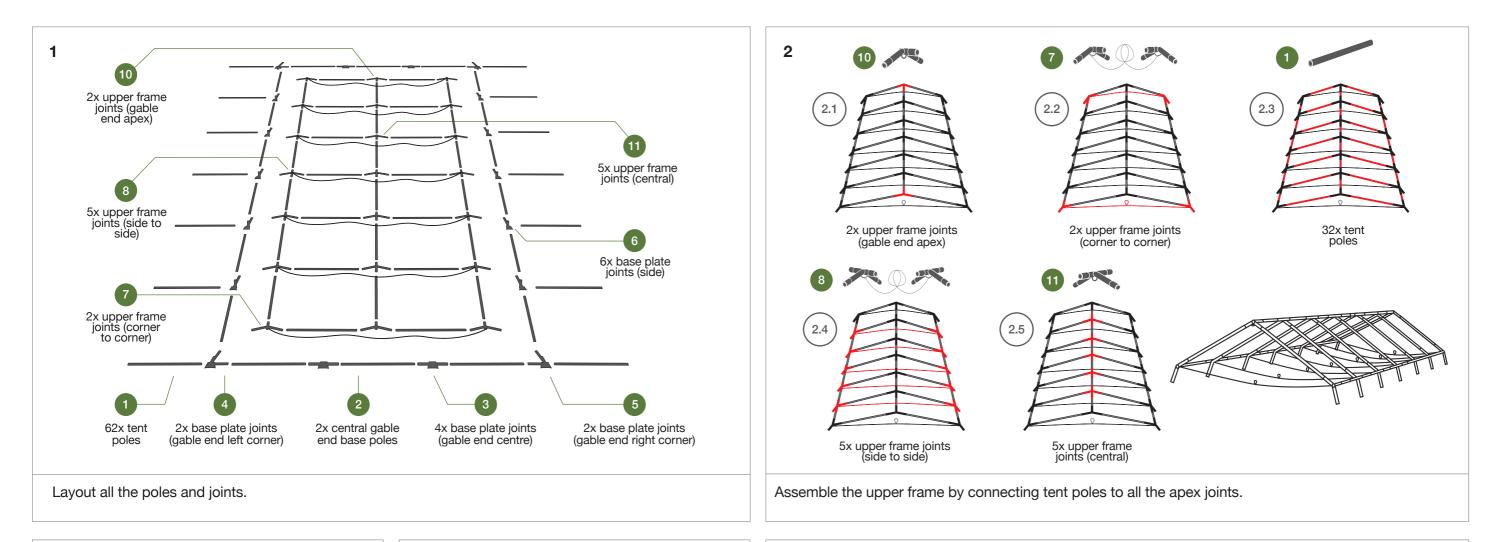
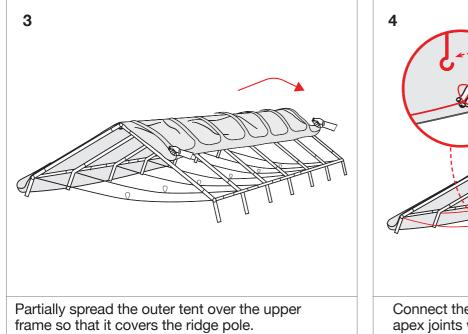


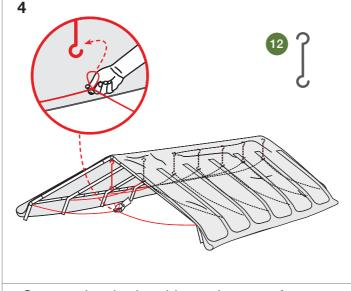


| 1  | 62x        | Tent poles                                 | 1                                       | 12 | 7x         | Hooks           | ~~~~     |
|----|------------|--|---|----|------------|-----------------|----------|
| 2  | <b>2</b> x | Central gable end base poles               | 0                                       |    | 1x         | Roof            | <u>s</u> |
| 3  | <b>4</b> x | Base plate joints (gable end centre)       |   |    | <b>2</b> x | Wall panel      |          |
| 4  | <b>2</b> x | Base plate joints (gable end right corner) | Ji.                                     |    | 2x         | Door panel      | Ē        |
| 5  | <b>2</b> x | Base plate joints (gable end left corner)  | K.                                      |    | 1x         | Inner Tent      |          |
| 6  | 10x        | Base plate joints (side)                   | -                                       |    | 1x         | Partition       |          |
| 7  | 2x         | Upper frame joints (corner to corner)      | ,,,,,,,,,,,,,,,,,,,,,,,,,,,,,,,,,,,,,,, |    | 16x        | Pegs            | $\wedge$ |
| 8  | 5x         | Upper frame joints (side to side)          |   |    | 1x         | Hammer          | ~        |
| 10 | 2x         | Upper frame joints (gable end apex)        |   |    | 1x         | Repair kit      | *        |
| 11 | 5x         | Upper frame joints (central)               |   |    | 1x         | Assembly manual |          |

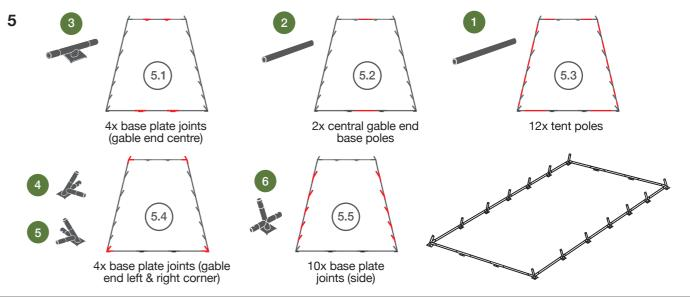








Connect the plastic cables to the upper frame apex joints with the hooks.

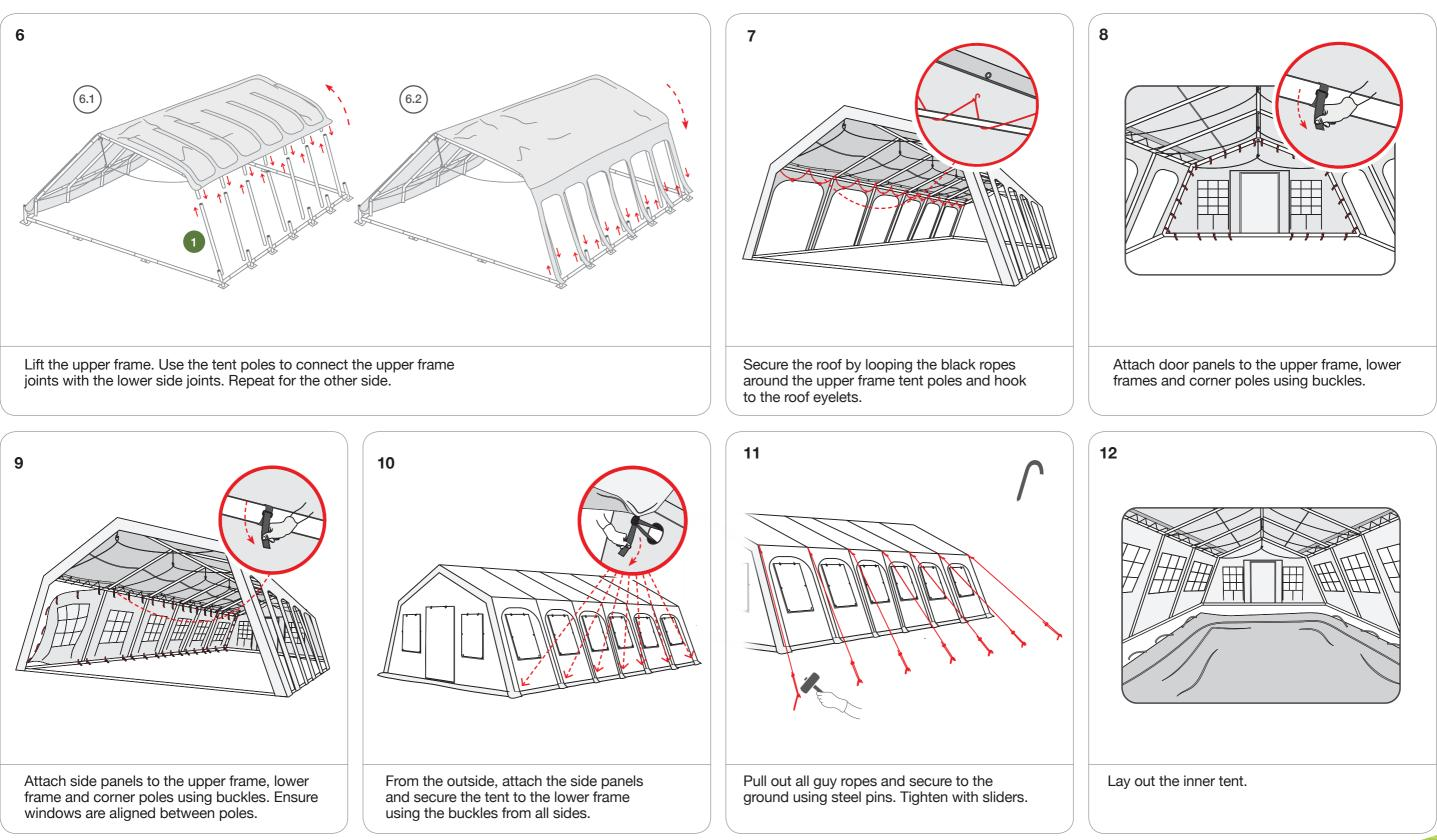


Assemble the lower frame by connecting all base plate joints with tent poles.

### Huggy<sup>TM</sup> 72 - UNICEF Standard

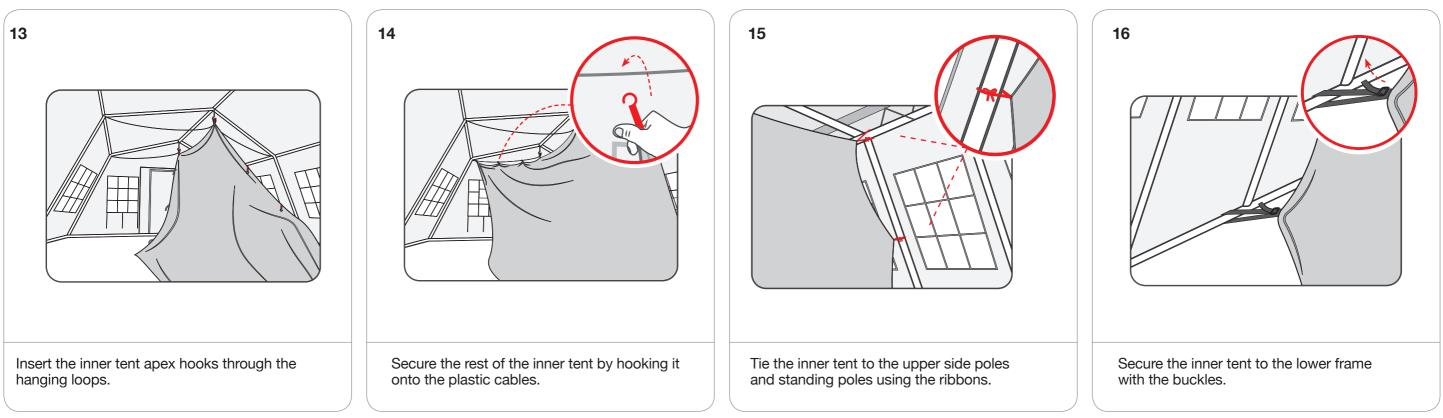


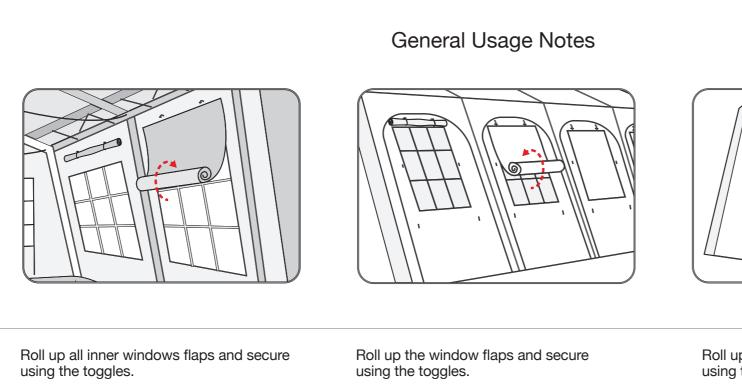
## Huggy<sup>TM</sup> 72 - UNICEF Standard





# Huggy<sup>TM</sup> 72 - UNICEF Standard





Roll up the front door flap and secure using the toggles.

